Exploring rock, soil, water, fossil – online For ages 7 to 9 (UK -lower KS2)



Developed from the Earth Science Education Unit 'Exploring, rock, soil, water, fossil' workshop, with permission

© Copyright is waived for original material contained in this workshop if it is required for use within the laboratory or classroom. Copyright material contained herein from other publishers rests with them. Any organisation wishing to use this material should contact the Earthlearningidea team.



Purpose – ESEU background

- Most Earthlearningidea online video workshops are based, with permission, on workshops originally developed by the Earth Science Education Unit (ESEU)
- These were designed as interactive workshops for teachers and trainees, involving interaction, discussion and presentations by participants to others
- Global research into professional development workshops shows that these aspects are critical to success
- ESEU research shows that this workshop approach is highly successful in changing teaching in schools; evaluation feedback has also been very strong

Purpose – Earthlearningidea development

The Earthlearningidea Team has developed the ESEU workshops into online video workshops for those unable to take part in face to face interactive workshops

- Each workshop is led by a PowerPoint presentation and has an accompanying booklet that contains all the activity background details, resource lists, risk assessments, etc.
- The individual workshop activities have been published for open access online at the website:

https://www.earthlearningidea.com/

Each workshop activity has a question script and a video keyed into CASE principles, that can be accessed through the PowerPoint hyperlinks

The aim is to facilitate online Earth science learning

Teaching Earth science using the Cognitive Acceleration through Science (CASE) approach

- The activities in this workshop are keyed into the CASE approach – to develop thinking skills while teaching key Earth science material
- If you are unfamiliar with the CASE approach, you can access a video introduction at: <u>https://www.earthlearningidea.com/Video/CASE.html</u>
- An exemplar Earth science teaching activity with a question script using the CASE approach is at: <u>https://www.earthlearningidea.com/Video/Atmosphere_ocean.html</u>

Running Earthlearningidea online video workshops

- Each workshop is led by a PowerPoint presentation Launch the PowerPoint
- Some slides contain hyperlinks to MP4 video files Run the hyperlinked files and then return to the PowerPoint, flick through any slides you have already seen, and continue
- The workshop is presented in this way so that the workshop itself, or individual videos, can be used in classroom teaching

Video run times	m	S
Starter: Found in the ground	8	33
A rocky look, touch, tell	16	14
Will my rock hold water?	10	32
The soil water shake test	7	29
Make your own soil	5	59
The great soil race	8	39
Changing state – transforming water	5	23
Make your own rain	9	41
Fossil or not?	9	07
Plenary: What was it like to be there? - bringing fossil to life	6	41
Optional: Save our soil	7	40
Optional: Soil doughnuts	10	20
Optional: Will my gravestone last?	33	20



Exploring rock, soil, water, fossil Earth science for lower KS2, Years 3/4

The workshop is based on this pdf booklet originally prepared by the Earth Science Education Unit and now available on the Earthlearningidea website. It contains a workshop summary, the outcomes, teacher guidance, risk assessments and resources lists – as in the following slides

Summary

Try a series of 'hands-on' activities to describe, classify and identify rocks, investigate soils, explore the changing states of water, with their links to the water cycle, and find out what fossils can tell us. Have a go at the 'Great soil race', making your own rain, bringing a fossil to life and much more through a range of practical and investigative activities.

> www.earthlearningidea.com Earth Learning Idea Innovative, Earth-related teaching ideas

Exploring rock, soil, water, fossil Workshop outcomes

The workshop and its activities provide the following outcomes: insights into how rocks can be; sorted, classified and identified most effectively;

opportunities to investigate soils through a range of activities;

an approach to understanding the different states of water and how these link to the water cycle;

an introduction to fossils and what they can tell us about life in the past; practical activities that develop skills of investigation, discussion, argumentation and creativity;

background information on some of the Earth science processes active in the UK;

exploration of the elements of science and geography that provide the underpinning to later Earth science study;

guidance on how the elements of Earth science in the curriculum can be taught most effectively.



Explore the Earth using this wide range of activities:

Note: those practical activities needing apparatus/materials are shown with a *

Starter: Found in the ground Circus activity 1: A rocky look, touch and tell* Circus activity 2: Will my rock hold water?* Circus activity 3: The soil water shake test* Circus activity 4: Make your own soil* Circus activity 5: The great soil race* Circus activity 6: Changing state - transforming water* Circus activity 7: Make your own rain* Circus activity 8: Fossil or not? Plenary: What was it like to be there? – bringing a fossil to life Optional activity: Save our soil* **Optional activity: Soil doughnuts*** Optional activity: Will my gravestone last? * risk assessment

> www.earthlearningidea.com Earth Learning Idea Innovative, Earth-related teaching ideas

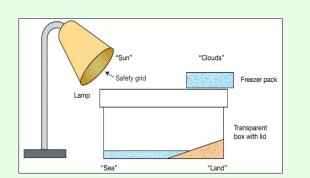
Carry out *risk assessments* before the following activities:

The soil water shake test

The great soil race Make your own soil Make your own rain Save our soil Soil doughnuts Will my gravestone last?













Exploring rock, soil, water, fossil Starter: Found in the ground



Go to video hyperlink:

https://www.earthlearningidea.com/Video/Pr Found in ground.html



Starter: Found in the ground

- helpful cards

Pupil success criteria card (Found in the ground)

Sort them out

To do this in the best way, you will:

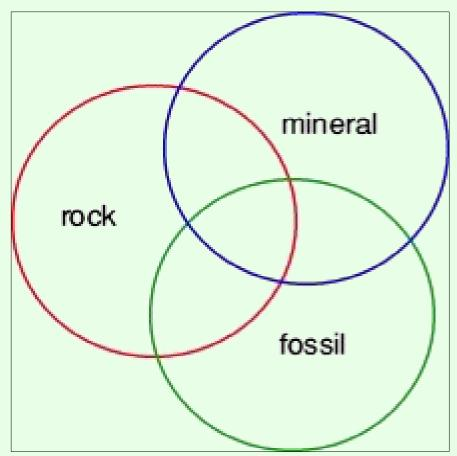
- Group the samples into about two or three 'categories' with at least two things in each 'category';
- Not have a group which is made of 'things that couldn't be fitted into the other groups';

3) Make your choices based on the properties of the samples

Rock natural and made of 'bits' called grains	Non-rock may or may not be natural and are usually not formed of 'bits'
Mineral natural chemicals with the same properties all the way through	Fossil any preserved sign of past life more than 10,000 years old

www.earthlearningidea.com Earth Learning Idea

Starter: Found in the ground – using the Venn diagram approach





Exploring rock, soil, water, fossil Circus activity 1: A rocky look, touch and tell



Go to video hyperlink:

https://www.earthlearningidea.com/Video/Pr Rocky look touch tell.htm



Circus activity 1: A rocky look, touch and tell – helpful cards

Sedimentary rocks	Crystalline rocks
are usually made of grains that are stuck together and can often easily be scratched off	are usually made of interlocking grains that are very hard to scratch off
Igneous rocks	Metamorphic rocks
are crystalline rocks made of	are crystalline rocks with minerals in layers or bands or made of just
different minerals scattered through them	one material



Circus activity 2: Will my rock hold water?





Go to video hyperlink: https://www.earthlearningidea.com/Video/Pr_Will_rock_hold_water.htm



Exploring rock, soil, water, fossil Circus activity 3: The soil water shake test



Go to video hyperlink:

https://www.earthlearningidea.com/Video/Pr_Soil_water_shake.htm



Circus activity 4: Make your own soil



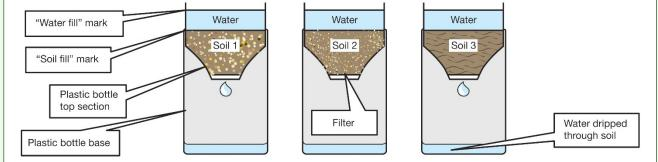
Go to video hyperlink:

https://www.earthlearningidea.com/Video/Pr_Make_own_soil.html



Circus activity 5: The great soil race





Go to video hyperlink:

https://www.earthlearningidea.com/Video/Pr Great soil race.html



Exploring rock, soil, water, fossil Circus activity 6: Changing state - transforming water





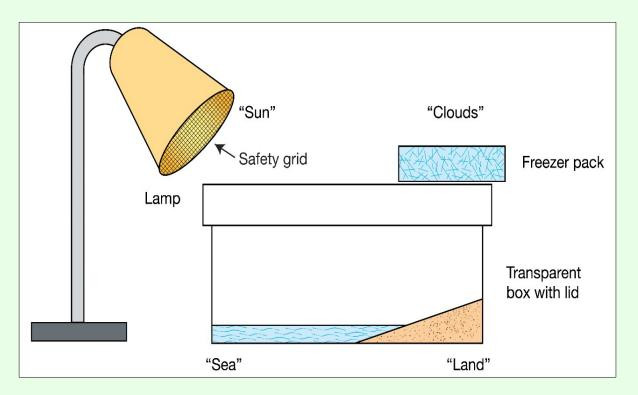


Go to video hyperlink:

https://www.earthlearningidea.com/Video/Pr Changing state water.html

www.earthlearningidea.com Earth Learning Idea

Circus activity 7: Make your own rain




Go to video hyperlink:

https://www.earthlearningidea.com/Video/Pr Make own rain.html



Circus activity 1: Fossil or not?





Go to video hyperlink:

https://www.earthlearningidea.com/Video/Pr Fossil or not.html




Circus activity 8: Fossil or not? – helpful cards

A body fossil:	A body fossil: is the remains of the body of an animal or plant, or the imprint or cast of it
A trace fossil:	A trace fossil: indicates that an animal or plant was there, but is not a body fossil; it includes footprints, burrows, signs of roots, tooth marks, etc.
Not a fossil:	A fossil: is any preserved sign of past life more than 10,000 years old

www.earthlearningidea.com Earth Learning Idea Innovative, Earth-related teaching ideas

Exploring rock, soil, water, fossil Circus activity 1: Fossil or not?



The pictures are of:

- fossil bone
- hazelnuts
- fossilised wood
- fossil shell
- desiccation cracks
- fossil tooth
- dinosaur footprint
- insects in amber

www.earthlearningidea.com Earth Learning Idea Innovative, Earth-related teaching ideas

Circus activity 1: Fossil or not?

Which of the following are fossils?

0	4000 year-old footprints like ours as found in mud north of Liverpool, UK	not old enough to be a trace fossil
0	a squirrel killed on the road	not a fossil, not old enough
0	3500 million year old cell filaments	body fossil
0	a petrified tree stump	body fossil
0	the trail of a trilobite in 530 million year- old rocks	trace fossil
0	'tree-like', dendritic mineral growths	not a fossil – not produced by life
0	a beach pebble with holes bored by marine organisms	probably not a fossil, unless the boring took place more than 10,000 years ago, in which case the boring is a trace fossil
0	a human shape preserved in volcanic ash at Pompeii	not old enough to be a fossil – Vesuvius erupted, burying Pompeii, in AD79
0	a piece of dinosaur skin	body fossil

www.earthlearningidea.com

Plenary: What was it like to be there? – bringing a fossil to life



A fossil trilobite of the species Dalmanites limulurus, 7cm long. From Silurian age (443 – 416 million years old) mudstone strata of New York state (USA). (Taken by DanielCD. Permission is granted to copy, distribute and/or modify this document under the terms of the

Go to video hyperlink:

https://www.earthlearningidea.com/Video/Pr What like be there.html



Exploring rock, soil, water, fossil Plenary: What was it like to be there? – bringing a fossil to life



Albertosaurus skeleton in its burial position. Skeleton about 4m across. (From the American Geological Institute, Earth science World Image Bank <u>http://www.earthscienceworld.org/images/index.html</u>. Photo ID: hpdzvh, copyright Abi Howe, AGI.)

Earth Learning Idea

Plenary: What was it like to be there? – bringing a fossil to life



Colonial fossil coral *Cladophyllia* from Jurassic (200 - 145 million year old) rocks in Wiltshire, UK, Photo: Elizabeth Devon. Specimen about 15 cm across.

www.earthlearningidea.com Earth Learning Idea

Exploring rock, soil, water, fossil Optional activity: Save our soil




Go to video hyperlink:

https://www.earthlearningidea.com/Video/Pr Save our soil.html



Optional activity: Soil doughnuts





Go to video hyperlink:

https://www.earthlearningidea.com/Video/Pr Soil doughnuts.html

www.earthlearningidea.com Earth Learning Idea

Exploring rock, soil, water, fossil Optional activity: Will my gravestone last?



Go to video hyperlink:

https://www.earthlearningidea.com/Video/V14 Gravestones1.html



Exploring rock, soil, water, fossil Workshop outcomes

The workshop and its activities provide the following outcomes: insights into how rocks can be; sorted, classified and identified most effectively;

opportunities to investigate soils through a range of activities;

an approach to understanding the different states of water and how these link to the water cycle;

an introduction to fossils and what they can tell us about life in the past; practical activities that develop skills of investigation, discussion, argumentation and creativity;

background information on some of the Earth science processes active in the UK;

exploration of the elements of science and geography that provide the underpinning to later Earth science study;

guidance on how the elements of Earth science in the curriculum can be taught most effectively.



Exploring rock, soil, water, fossil – online For ages 7 to 9 (UK -lower KS2)



Developed from the Earth Science Education Unit 'Exploring, rock, soil, water, fossil' workshop, with permission

© Copyright is waived for original material contained in this workshop if it is required for use within the laboratory or classroom. Copyright material contained herein from other publishers rests with them. Any organisation wishing to use this material should contact the Earthlearningidea team.

